

International Journal for Pharmaceutical Research Scholars (IJPRS)



ISSN No: 2277 - 7873

RESEARCH ARTICLE

A Facile One Post Synthesis of Pyrano[2,3-c] Pyrazoles with Implement of Various Basic Catalysts and its Biological Evaluation Katariya LK^{1,2}, Kharadi GJ*¹

¹Department of Chemistry, Navjivan Science College, Dahod, Gujarat, India. ²Research Scholar, J.J.T.University, Rajasthan, India. Manuscript No: IJPRS/V3/I2/00266, Received On: 14/05/2014, Accepted On: 24/05/2014

ABSTRACT

A series of pyrano[2,3-c]pyrazoles, was efficiently synthesized via one-pot, multi component reaction(MCRs) of 3-amino-1H-pyrazol-5(4H)-one, aromatic aldehydes and malononitrile in the presence of various basic catalyst. The key advantages of this process are high yields, shorter reaction times, easy work-up, and purification of products by non-chromatographic method.

KEYWORDS

Pyrano[2,3-c]Pyrazoles, Multi Component Reaction, Non-Chromatographic Method

INTRODUCTION

Multi component reactions (MCRs) have more importance, great interest enjoying an outstanding status in modern organic synthesis and medicinal chemistry because they are onepot processes bringing together three or more components and show high atom economy and high selectivity^{1,2}. MCRs comply with the principles of green chemistry in terms of economy of steps as well as many of the rigid criteria of an ideal organic synthesis. These reactions are effective in construction highly functionalized small organic molecules from readily available starting materials in a single step with natural flexibility for creating molecular complexity and diversity coupled with minimization of time, labor, cost and waste production³⁻⁶. The pyranopyrazole nucleus is a source of biologically important fertile molecules. Compounds containing this moiety have many pharmacological properties and play important roles in biochemical processes.

*Address for Correspondence: Dr. G. J. Kharadi Department of Chemistry, Navjivan Science College, Dahod, Gujarat, India. E-Mail Id: gaurangkharadi@yahoo.com

They are reported to possess a multiplicity of pharmacological properties including anticancer⁷, antimicrobial⁸, anti-inflammatory⁹, insecticidal, and molluscicidal activities^{10,11}. They are also potential inhibitors of human Chk1 kinase¹². They also find applications as pharmaceutical ingredients and biodegradable agrochemicals¹³. In a view of great importance of pyranopyrazoles various methods for synthesis of 6-amino-5-cyanodihydro-pyrano-[2,3-c]pyrazoles has been reported. During the last few years, some methods were introduced for the synthesis of these compounds. Pyranopyrazoles were first obtained in 1973 by reaction between 3-methyl-1 phenylpyrazolin-5one and tetracyanoethylene¹⁴. After this Otto proposed the synthesis of had the dihydropyrano[2,3-c] pyrazoles in 1974, via the base catalyzed cycloaddition of 4-aryliden-5pyrazolone¹⁵. Sharanin and research group have developed a three-component reaction between pyrazolone, an aldehyde and malononitrile in ethanol using triethylamine as the catalyst¹⁶. Kappusami and co-workers have developed solvent-free multicomponent synthesis of

pyranopyrazoles using per-6-amino- β cyclodextrin as a catalyst¹⁷. More recently Myrboh et al. reported the synthesis of pyranopyrazoles using L-proline and γ -alumina as catalyst¹⁸. As a part of ongoing program on the development of novel methods in organic synthesis, we report herein a simple, rapid and high yielding one pot three component reaction protocol for the synthesis of pyranopyrazole derivatives employing environmentally friendly wide range of basic catalyst.

EXPERIMENTAL

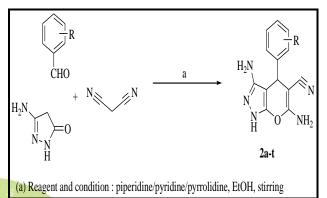
All research chemicals were purchased from Sigma-Aldrich and used as such for the reactions. Reactions were monitored by thinlayer chromatography (TLC) on pre-coated silica gel GF254 plates from E-Merck Co and compounds visualized either by exposure to UV. Melting points were determined in open capillaries and are uncorrected. The IR spectra were recorded on SHIMADZU- FTIR-8400 spectrophotometer using KBr pellet method. ¹H spectra were recorded on Bruker 400-MHz NMR spectrometer in CDCl₃ with TMS as internal standard. Mass spectrum was recorded on JOEL SX 102/DA-600-Mass spectrometer and elemental analysis was carried out using Heraus C, H, N rapid analyzer.

Synthesis of Synthesis of 3-amino-1H-pyrazol-5(4H)-one [1]

3-amino-1H-pyrazol-5(4H)-one was prepared by known literature method.¹⁹ Synthesis of Pyrazolon [1] was accomplished by condensing ethylcyano acetate with hydrazine hydrate (99%) in stirring without solvent at room temperature for 15 minutes. After this solid was falls out filter it and washed with diethyl ether and stored at low temperature.

General procedure for the synthesis of 3,6diamino-1,4-dihydro-4-subarylpyrano[2,3c]pyrazole-5-carbonitrile 2(a-t)

At first, substituted benzaldehyde (0.01 mol), malononitrile (0.01 mol) and piperidine/pyridine/pyrrolidine as a catalyst (1 drop) and ethanol as solvent was stirred for 2 min, then 3-amino-1H-pyrazole-5(4H)-one (0.01 mol) was added to this mixture and stirred at room temperature for 15-60 min. The reaction was monitored by TLC. The solid was falls out which indicates completion of reaction. Solids was filtered out and washed by cold ethanol and after that was crystallized from hot ethanol to afford the pure products. Some derivatives have good crystalline property while most of were fluffy in nature.



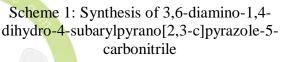


 Table 1: Physical parameters of substituted pyranopyrazole derivatives

Co de	R	M.F.	M. W.	M.P. °C	R _f
2a	4-H	C ₁₃ H ₁₁ N ₅ O	25 3	168- 171	0.55
2b	4-CH ₃	C ₁₄ H ₁₃ N ₅ O	26 7	188- 190	0.51
2c	4- OCH ₃	C ₁₄ H ₁₄ N ₅ O ₂	28 3	184- 186	0.61
2d	2,5- OCH ₃	C ₁₅ H ₁₅ N ₅ O ₃	31 3	188- 190	0.57
2e	3,4- OCH ₃	C ₁₅ H ₁₅ N ₅ O ₃	31 3	180- 182	0.48
2f	3,4,5- OCH ₃	$\begin{array}{c} C_{16}H_{17}N_5\\ O_4 \end{array}$	34 3	173- 175	0.60
2g	4-Cl	C ₁₃ H ₁₀ Cl	28	189-	0.52

		N ₅ O	7	191	
2h	3-Cl	C ₁₃ H ₁₀ Cl N ₅ O	28 7	218- 220	0.62
2i	2-Cl	C ₁₃ H ₁₀ Cl N ₅ O	28 7	148- 150	0.50
2j	2,4-Cl	$\begin{array}{c} C_{13}H_{10}Cl_2\\ N_5O \end{array}$	32 2	198- 200	0.56
2k	2,6-Cl	C ₁₃ H ₉ Cl ₂ N ₅ O	32 2	208- 210	0.49
21	4-Br	C ₁₃ H ₁₀ Br N ₅ O	33 2	220- 222	0.47
2m	3-Br	C ₁₃ H ₁₀ Br N ₅ O	33 2	194- 196	0.52
2n	2-Br	C ₁₃ H ₁₀ Br N ₅ O	33 2	230- 232	0.50
20	4-F	C ₁₃ H ₁₀ FN 5O	27 1	270- 273	0.58
2p	4-OH	C ₁₃ H ₁₁ N ₅ O ₂	26 9	138- 140	0.61
2q	2-OH	$C_{13}H_{11}N_5 \\ O_2$	26 9	185- 187	0.56
2r	4-NO ₂	$\begin{array}{c} C_{13}H_{10}N_6\\ O_3 \end{array}$	29 8	188- 190	0.49
2s	3-NO ₂	$C_{13}H_{10}N_6 \\ O_3$	29 8	183- 185	0.53
2t	2-NO ₂	C ₁₃ H ₁₀ N ₆ O ₃	29 8	181- 183	0.59

TLC Solvent system: Hexane: Ethyl acetate - 6:4.

3,6-diamino-1,4-dihydro-4-phenylpyrano[2,3c]pyrazole-5-carbonitrile (2a)

Mp 168-171°C; IR (cm⁻¹): 3412 (N-H stretching of free primary amine), 3220 (N-H stretching of pyrazole ring), 3121 (C-H stretching of aromatic ring), 2181 (C \equiv N stretching of the nitrile

group), 1631 (C=N stretching of pyrazole ring), 1612 (N-H deformation pyrazole ring), 1178 (N-N deformation of pyrazole ring), 1049 (C-H in plane bending of aromatic ring), 725 (C-H out of plane bending for monosubstituted aromatic ring); ¹H NMR (DMSO-*d*₆) δ ppm: 4.50 (s, 1H, -CH), 5.32 (s, 2H, -NH₂), 6.22 (s, 2H, -NH₂), 6.68-6.72 (m, 5H, Ar-H), 11.12 (s, 1H, -NH); MS: *m*/*z* 253; Anal. Calcd. for C₁₃H₁₁N₅O: C, 61.65; H, 4.38; N, 27.65; O. Found: C, 61.63; H, 4.39; N, 27.64%.

3,6-diamino-1,4-dihydro-4-p-tolylpyrano[2,3c]pyrazole-5-carbonitrile (2b)

Mp 188-190°C; IR (cm⁻¹): 3473 (N-H stretching of free primary amine), 3227 (N-H stretching of pyrazole ring), 3117 (C-H stretching of aromatic ring), 2196 (C≡N stretching of the nitrile group), 1635 (C=N stretching of pyrazole ring), 1600 (N-H deformation pyrazole ring), 1188 (N-N deformation of pyrazole ring), 1053 (C-H in plane bending of aromatic ring), 806 (C-H out of plane bending for 1,4-disubstituted aromatic ring); ¹H NMR (DMSO- d_6) δ ppm: 2.30 (s, 3H, -CH₃), 4.50 (s, 1H, -CH), 5.20 (s, 2H, -NH₂), 6.40 (s, 2H, -NH₂), 7.01-709 (m, 4H, Ar-H, J = 16.92 Hz), 11.88 (s, 1H, -NH); MS: m/z 267; Anal. Calcd. for C₁₄H₁₃N₅O: C, 62.91; H, 4.90; N, 26.20. Found: C, 62.92; H, 4.92; N, 26.19%.

3,6-diamino-1,4-dihydro-4-(4methoxyphenyl)pyrano[2,3-c]pyrazole-5carbonitrile (2c)

Mp 184-186°C; IR (cm⁻¹): 3487 (N-H stretching of free primary amine), 3234 (N-H stretching of pyrazole ring), 3057 (C-H stretching of aromatic ring), 2196 (C=N stretching of the nitrile group), 1631 (C=N stretching of pyrazole ring), 1604 (N-H deformation pyrazole ring), 1287 (C-O stretching of methoxy group), 1182 (N-N deformation of pyrazole ring), 1049 (C-H in plane bending of aromatic ring), 826 (C-H out of plane bending for 1,4-disubstituted aromatic ring); ¹H NMR (DMSO- d_6) δ ppm: 3.76 (s, 3H, -OCH₃), 4.50 (s, 1H, -CH), 5.14 (s, 2H, -NH₂), 6.22 (s, 2H, -NH₂), 6.80-6.82 (dd, 2H, Ar-H), 7.07-7.09 (dd, 2H, Ar-H), 11.84 (s, 1H, -NH); MS: m/z 283; Anal. Calcd. for C₁₄H₁₃N₅O₂: C, 59.36; H, 4.63; N, 24.72. Found: C, 59.36; H, 4.64; N, 24.75%.

3,6-diamino-1,4-dihydro-4-(2,5dimethoxyphenyl)pyrano[2,3-c]pyrazole-5carbonitrile (2d)

Mp 188-190°C; IR (cm⁻¹): 3470 (N-H stretching of free primary amine), 3211 (N-H stretching of pyrazole ring), 3107 (C-H stretching of aromatic ring), 2190 (C=N stretching of the nitrile group), 1625 (C=N stretching of pyrazole ring), 1605 (N-H deformation pyrazole ring), 1274 (C-O stretching of methoxy group), 1180 (N-N deformation of pyrazole ring), 1050 (C-H in plane bending of aromatic ring); ¹H NMR (DMSO-*d*₆) δ ppm: 3.72 (s, 3H, -OCH₃), 3.94 (s, 3H, -OCH₃), 4.59 (s, 1H, -CH), 5.09 (s, 2H, -NH₂), 6.43 (s, 2H, -NH₂), 6.71-6.77 (m, 3H, Ar-H), 11.32 (s, 1H, -NH); MS: *m*/*z* 313; Anal. Calcd. for C₁₅H₁₅N₅O₃: C, 57.50; H, 4.83; N, 22.35. Found: C, 57.51; H, 4.82; N, 22.38%.

3,6-diamino-1,4-dihydro-4-(3,4dimethoxyphenyl)pyrano[2,3-c]pyrazole-5carbonitrile (2e)

Mp 180-182°C; IR (cm⁻¹): 3465 (N-H stretching of free primary amine), 3215 (N-H stretching of pyrazole ring), 3122 (C-H stretching of aromatic ring), 2187 (C=N stretching of the nitrile group), 1641 (C=N stretching of pyrazole ring), 1612 (N-H deformation pyrazole ring), 1280 (C-O stretching of methoxy group), 1175 (N-N deformation of pyrazole ring), 1048 (C-H in plane bending of aromatic ring); ¹H NMR (DMSO-*d*₆) δ ppm: 3.65 (s, 3H, -OCH₃), 3.85 (s, 3H, -OCH₃), 4.23 (s, 1H, -CH), 5.26 (s, 2H, -NH₂), 6.21 (s, 2H, -NH₂), 7.01-709 (m, 3H, Ar-H), 11.19 (s, 1H, -NH); MS: *m*/*z* 313; Anal. Calcd. for C₁₅H₁₅N₅O₃: C, 57.50; H, 4.83; N, 22.35. Found: C, 57.49; H, 4.80; N, 22.33%.

3,6-diamino-1,4-dihydro-4-(3,4,5trimethoxyphenyl)pyrano[2,3-c]pyrazole-5carbonitrile (2f)

Mp 173-175°C; IR (cm⁻¹): 3462 (N-H stretching of free primary amine), 3214 (N-H stretching of pyrazole ring), 3126 (C-H stretching of aromatic ring), 2180 (C \equiv N stretching of the nitrile group), 1628 (C=N stretching of pyrazole ring),

1591 (N-H deformation pyrazole ring), 1271 (C-O stretching of methoxy group), 1182 (N-N deformation of pyrazole ring), 1059 (C-H in plane bending of aromatic ring); ¹H NMR (DMSO-*d*₆) δ ppm: 3.81 (s, 9H, -OCH₃), 4.61 (s, 1H, -CH), 5.24 (s, 2H, -NH₂), 6.47 (s, 2H, -NH₂), 7.11-7.19 (s, 2H, Ar-H), 11.56 (s, 1H, -NH); MS: m/z 343; Anal. Calcd. for C₁₆H₁₇N₅O₄: C, 55.97; H, 4.99; N, 20.40. Found: C, 55.98; H, 4.96; N, 20.42%.

3,6-diamino-4-(4-chlorophenyl)-1,4dihydropyrano[2,3-c]pyrazole-5-carbonitrile (2g)

Mp 189-191°C; IR (cm⁻¹): 3465 (N-H stretching of free primary amine), 3231 (N-H stretching of pyrazole ring), 3121 (C-H stretching of aromatic ring), 2190 (C≡N stretching of the nitrile group), 1628 (C=N stretching of pyrazole ring), 1610 (N-H deformation pyrazole ring), 1180 (N-N deformation of pyrazole ring), 1049 (C-H in plane bending of aromatic ring), 845 (C-Cl stretching), 811 (C-H out of plane bending for 1.4-disubstituted aromatic ring); ¹H NMR $(DMSO-d_6) \delta$ ppm: 4.56 (s, 1H, -CH), 5.11 (s, 2H, -NH₂), 6.26 (s, 2H, -NH₂), 6.56-6.63 (dd, 2H, Ar-H), 6.89-6.96 (dd, 2H, Ar-H), 11.10 (s, 1H, -NH); MS: m/z 287; Anal. Calcd. for C₁₃H₁₀ClN₅O: C, 54.27; H, 3.50; N, 24.34. Found: C, 54.25; H, 3.52; N, 24.36%.

3,6-diamino-4-(3-chlorophenyl)-1,4dihydropyrano[2,3-c]pyrazole-5-carbonitrile (2h)

Mp 218-220°C; IR (cm⁻¹): 3471 (N-H stretching of free primary amine), 3212 (N-H stretching of pyrazole ring), 3125 (C-H stretching of aromatic ring), 2188 (C=N stretching of the nitrile group), 1614 (C=N stretching of pyrazole ring), 1590 (N-H deformation pyrazole ring), 1178 (N-N deformation of pyrazole ring), 1061 (C-H in plane bending of aromatic ring), 829 (C-Cl stretching), 760 (C-H out of plane bending for 1,3-disubstituted aromatic ring); ¹H NMR (DMSO-*d*₆) δ ppm: 4.65 (s, 1H, -CH), 5.12 (s, 2H, -NH₂), 6.32 (s, 2H, -NH₂), 6.91-6.99 (m, 4H, Ar-H), 11.22 (s, 1H, -NH); MS: *m/z* 287; Anal. Calcd. for C₁₃H₁₀ClN₅O: C, 54.27; H, 3.50; N, 24.34. Found: C, 54.28; H, 3.51; N, 24.33%.

3,6-diamino-4-(2-chlorophenyl)-1,4dihydropyrano[2,3-c]pyrazole-5-carbonitrile (2i)

Mp 148-150°C; IR (cm⁻¹): 3462 (N-H stretching of free primary amine), 3220 (N-H stretching of pyrazole ring), 3120 (C-H stretching of aromatic ring), 2197 (C≡N stretching of the nitrile group), 1631 (C=N stretching of pyrazole ring), 1611 (N-H deformation pyrazole ring), 1181 (N-N deformation of pyrazole ring), 1066 (C-H in plane bending of aromatic ring), 851 (C-Cl stretching), 742 (C-H out of plane bending for 1,2-disubstituted aromatic ring); ¹H NMR (DMSO-d₆) δ ppm: 4.55 (s, 1H, -CH), 5.28 (s, 2H, -NH₂), 6.36 (s, 2H, -NH₂), 6.74-6.82 (m, 4H, Ar-H), 11.05 (s, 1H, -NH); MS: m/z 287; Anal. Calcd. for C₁₃H₁₀ClN₅O: C, 54.27; H, 3.50; N, 24.34. Found: C, 54.25; H, 3.52; N, 24.36%.

3,6-diamino-4-(2,4-dichlorophenyl)-1,4dihydropyrano[2,3-c]pyrazole-5-carbonitrile (2j)

Mp 198-200°C; IR (cm⁻¹): 3472 (N-H stretching of free primary amine), 3230 (N-H stretching of pyrazole ring), 3112 (C-H stretching of aromatic ring), 2189 (C=N stretching of the nitrile group), 1628 (C=N stretching of pyrazole ring), 1610 (N-H deformation pyrazole ring), 1175 (N-N deformation of pyrazole ring), 1041 (C-H in plane bending of aromatic ring), 812 (C-Cl stretching); ¹H NMR (DMSO-*d*₆) δ ppm: 2.30 (s, 3H, -CH₃), 4.50 (s, 1H, -CH), 5.20 (s, 2H, -NH₂), 6.40 (s, 2H, -NH₂), 7.01-709 (m, 4H, Ar-H, *J* = 16.92 Hz), 11.88 (s, 1H, -NH); MS: *m/z* 322; Anal. Calcd. for C₁₃H₉Cl₂N₅O: C, 48.47; H, 2.82; N, 21.74. Found: C, 48.48; H, 2.80; N, 21.76%.

3,6-diamino-4-(2,6-dichlorophenyl)-1,4dihydropyrano[2,3-c]pyrazole-5-carbonitrile (2k)

Mp 208-210°C; IR (cm-1): 3450 (N-H stretching of free primary amine), 3088 (C-H stretching of aromatic ring), 2198 (C \equiv N stretching of the nitrile group), 1662 (C=N

stretching of pyrazole ring), 1134 (N-N deformation of pyrazole ring), 1068 (C-H in plane bending of aromatic ring), 820 (C-Cl stretching); 1H NMR (DMSO-*d6*) δ ppm: 5.63 (s, 1H, -CH), 6.31 (s, 2H, -NH₂), 6.60 (s, 2H, -NH₂), 7.21-7.28 (m, 2H, Ar-H), 7.41-7.43 (dd, 1H, Ar-H, *J* = 7.68 Hz), 11.91 (s, 1H, -NH); MS: *m*/*z* 322; Anal. Calcd. for C₁₃H₉Cl₂N₅O: C, 48.47; H, 2.82; N, 21.74. Found: C, 48.48; H, 2.81; N, 21.76%.

3,6-diamino-4-(4-bromophenyl)-1,4dihydropyrano[2,3-c]pyrazole-5-carbonitrile (2l)

Mp 220-222°C; IR (cm⁻¹): 3466 (N-H stretching of free primary amine), 3230 (N-H stretching of pyrazole ring), 3101 (C-H stretching of aromatic ring), 2215 (C≡N stretching of the nitrile group), 1630 (C=N stretching of pyrazole ring), 1606 (N-H deformation pyrazole ring), 1180 (N-N deformation of pyrazole ring), 1058 (C-H in plane bending of aromatic ring), 806 (C-H out of plane bending for 1,4-disubstituted aromatic ring); ¹H NMR (DMSO- d_6) δ ppm: 4.47 (s, 1H, -CH), 5.14 (s, 2H, -NH₂), 6.38 (s, 2H, -NH₂), 6.52-6.54 (dd, 2H, Ar-H), 7.01-7.09 (dd, 2H, Ar-H), 11.35 (s, 1H, -NH); MS: m/z 332; Anal. Calcd. for C₁₃H₁₀BrN₅O: C, 47.01; H, 3.03; N, 21.08. Found: C, 47.03; H, 3.04; N, 21.11%.

3,6-diamino-4-(3-bromophenyl)-1,4dihydropyrano[2,3-c]pyrazole-5-carbonitrile (2m)

Mp 194-196°C; IR (cm⁻¹): 3484 (N-H stretching of free primary amine), 3222 (N-H stretching of pyrazole ring), 3134 (C-H stretching of aromatic ring), 2190 (C=N stretching of the nitrile group), 1622 (C=N stretching of pyrazole ring), 1610 (N-H deformation pyrazole ring), 1185 (N-N deformation of pyrazole ring), 1049 (C-H in plane bending of aromatic ring), 778 (C-H out of plane bending for 1,3-disubstituted aromatic ring); ¹H NMR (DMSO-*d*₆) δ ppm: 4.39 (s, 1H, -CH), 5.28 (s, 2H, -NH₂), 6.41 (s, 2H, -NH₂), 6.67-6.73 (m, 4H, Ar-H), 11.27 (s, 1H, -NH); MS: *m*/*z* 332; Anal. Calcd. for C₁₃H₁₀BrN₅O: C, 47.01; H, 3.03; N, 21.08. Found: C, 47.03; H, 3.04; N, 21.11%.

3,6-diamino-4-(2-bromophenyl)-1,4dihydropyrano[2,3-c]pyrazole-5-carbonitrile (2n)

Mp 230-232°C; IR (cm⁻¹): 3463 (N-H stretching of free primary amine), 3201 (N-H stretching of pyrazole ring), 3121 (C-H stretching of aromatic ring), 2231 (C=N stretching of the nitrile group), 1640 (C=N stretching of pyrazole ring), 1615 (N-H deformation pyrazole ring), 1177 (N-N deformation of pyrazole ring), 1034 (C-H in plane bending of aromatic ring), 722 (C-H out of plane bending for 1,2-disubstituted aromatic ring); ¹H NMR (DMSO-*d*₆) δ ppm: 4.57 (s, 1H, -CH), 5.26 (s, 2H, -NH₂), 6.45 (s, 2H, -NH₂), 6.64-6.70 (m, 4H, Ar-H), 11.61 (s, 1H, -NH); MS: *m*/*z* 332; Anal. Calcd. for C₁₃H₁₀BrN₅O: C, 47.01; H, 3.03; N, 21.08. Found: C, 47.03; H, 3.04; N, 21.11%.

3,6-diamino-4-(4-fluorophenyl)-1,4dihydropyrano[2,3-c]pyrazole-5-carbonitrile (20)

Mp 184-186 °C; IR (cm-1): 3487 (N-H stretching of free primary amine), 3234 (N-H stretching of pyrazole ring), 3057 (C-H stretching of aromatic ring), 2196 (C≡N stretching of the nitrile group), 1631 (C=N stretching of pyrazole ring), 1604 (N-H deformation pyrazole ring), 1328 (C-F stretching of substituted aryl ring), 1182 (N-N deformation of pyrazole ring), 1049 (CH in plane bending of aromatic ring), 826 (C-H out of plane bending for 1,4- disubstituted aromatic ring); 1H NMR (DMSO-*d6*) δ ppm: 4.56 (s, 1H, -CH), 5.14 (s, 2H, -NH₂), 6.40 (s, 2H, -NH₂), 6.98-7.03 (t, 2H, Ar-H, J = 8.56 Hz), 7.16-7.19 (dd, 2H, Ar-H, J = 8.28 Hz), 11.92 (s, 1H, -NH); MS: m/z 271; Anal. Calcd. For C₁₃H₁₀FN₅O: C, 57.56; H, 3.72; N, 25.82. Found: C, 57.57; H, 3.73; N, 25.85%.

3,6-diamino-1,4-dihydro-4-(4hydroxyphenyl)pyrano[2,3-c]pyrazole-5carbonitrile (2p)

Mp 138-140°C; IR (cm⁻¹): 3477 (N-H stretching of free primary amine), 3220 (N-H stretching of pyrazole ring), 3123 (C-H stretching of aromatic ring), 2189 (C \equiv N stretching of the nitrile

group), 1633 (C=N stretching of pyrazole ring), 1601 (N-H deformation pyrazole ring), 1182 (N-N deformation of pyrazole ring), 1052 (C-H in plane bending of aromatic ring), 809 (C-H out of plane bending for 1,4-disubstituted aromatic ring); ¹H NMR (DMSO- d_6) δ ppm: 4.54 (s, 1H, -CH), 5.29 (s, 2H, -NH₂), 5.71 (s, 1H, -OH), 6.28 (s, 2H, -NH₂), 6.66-6.70 (dd, 2H, Ar-H), 6.89-6.96 (dd, 2H, Ar-H), 11.32 (s, 1H, -NH); MS: *m*/*z* 269; Anal. Calcd. for C₁₃H₁₁N₅O₂: C, 57.99; H, 4.12; N, 26.01. Found: C, 57.95; H, 4.10; N, 25.99%.

3,6-diamino-1,4-dihydro-4-(2hydroxyphenyl)pyrano[2,3-c]pyrazole-5carbonitrile (2q)

Mp 185-187°C; IR (cm⁻¹): 3469 (N-H stretching of free primary amine), 3224 (N-H stretching of pyrazole ring), 3110 (C-H stretching of aromatic ring), 2213 (C=N stretching of the nitrile group), 1632 (C=N stretching of pyrazole ring), 1602 (N-H deformation pyrazole ring), 1185 (N-N deformation of pyrazole ring), 1048 (C-H in plane bending of aromatic ring), 732 (C-H out of plane bending for 1,2-disubstituted aromatic ring); ¹H NMR (DMSO-*d*₆) δ ppm: 4.59 (s, 1H, -CH), 5.34 (s, 2H, -NH₂), 5.89 (s, 1H, -OH), 6.32 (s, 2H, -NH₂), 6.78-6.85 (m, 4H, Ar-H), 11.45 (s, 1H, -NH); MS: *m*/*z* 269; Anal. Calcd. for C₁₃H₁₁N₅O₂: C, 57.99; H, 4.12; N, 26.01. Found: C, 58.02; H, 4.10; N, 26.02%.

3,6-diamino-1,4-dihydro-4-(4nitrophenyl)pyrano[2,3-c]pyrazole-5carbonitrile (2r)

Mp 188-190°C; IR (cm⁻¹): 3465 (N-H stretching of free primary amine), 3225 (N-H stretching of pyrazole ring), 3113 (C-H stretching of aromatic ring), 2192 (C=N stretching of the nitrile group), 1645 (C=N stretching of pyrazole ring), 1598 (N-H deformation pyrazole ring), 1188 (N-N deformation of pyrazole ring), 1053 (C-H in plane bending of aromatic ring), 821 (C-H out of plane bending for 1,4-disubstituted aromatic ring); ¹H NMR (DMSO-*d*₆) δ ppm: 4.47 (s, 1H, -CH), 5.31 (s, 2H, -NH₂), 6.64 (s, 2H, -NH₂), 6.45-6.52 (dd, 2H, Ar-H), 6.76-6.81 (dd, 2H, Ar-H), 11.49 (s, 1H, -NH); MS: *m/z* 298; Anal. Calcd. for C₁₃H₁₀N₆O₃: C, 52.35; H, 3.38; N, 28.18. Found: C, 52.36; H, 3.39; N, 28.15%.

3,6-diamino-1,4-dihydro-4-(3nitrophenyl)pyrano[2,3-c]pyrazole-5carbonitrile (2s)

Mp 183-185°C; IR (cm⁻¹): 3477 (N-H stretching of free primary amine), 3223 (N-H stretching of pyrazole ring), 3118 (C-H stretching of aromatic ring), 2192 (C=N stretching of the nitrile group), 1630 (C=N stretching of pyrazole ring), 1617 (N-H deformation pyrazole ring), 1182 (N-N deformation of pyrazole ring), 1051 (C-H in plane bending of aromatic ring), 764 (C-H out of plane bending for 1,3-disubstituted aromatic ring); ¹H NMR (DMSO-*d*₆) δ ppm: 4.42 (s, 1H, -CH), 5.37 (s, 2H, -NH₂), 6.38 (s, 2H, -NH₂), 6.67-6.73 (m, 4H, Ar-H), 11.68 (s, 1H, -NH); MS: *m*/*z* 298; Anal. Calcd. For C₁₃H₁₀N₆O₃: C, 52.35; H, 3.38; N, 28.18. Found: C, 52.34; H, 3.36; N, 28.18%

3,6-diamino-1,4-dihydro-4-(2nitrophenyl)pyrano[2,3-c]pyrazole-5carbonitrile (2t)

Mp 181-183°C; IR (cm⁻¹): 3478 (N-H stretching of free primary amine), 3222 (N-H stretching of pyrazole ring), 3123 (C-H stretching of aromatic ring), 2180 (C=N stretching of the nitrile group), 1629 (C=N stretching of pyrazole ring), 1610 (N-H deformation pyrazole ring), 1190 (N-N deformation of pyrazole ring), 1052 (C-H in plane bending of aromatic ring), 726 (C-H out of plane bending for 1,2-disubstituted aromatic ring); ¹H NMR (DMSO-*d*₆) δ ppm: 4.58 (s, 1H, -CH), 5.31 (s, 2H, -NH₂), 6.25 (s, 2H, -NH₂), 6.67-6.73 (m, 4H, Ar-H), 11.23 (s, 1H, -NH); MS: *m*/*z* 298; Anal. Calcd. for C₁₃H₁₀N₆O₃: C, 52.35; H, 3.38; N, 28.18. Found: C, 52.38; H, 3.37; N, 28.19%

RESULT AND DISCUSSION

Several methods are used in the synthesis of these dihydropyrano[2,3-c]pyrazole derivatives.

The synthesis of these heterocycles has been usually carried out in polar protic organic solvents such as water, methanol and polar aprotic organic solvents such as acetonitrile, DMF and DMSO. The choice of a solvent is a crucial factor for multicomponent reactions. So at the first step we looked into the solvent selection for this reaction.

We had selected protic solvent ethanol for this reaction. Apart from the solvent, the efficiency of the multicomponent reactions is mainly affected by the catalyst and the reaction time. Here we employed variety of basic catalyst (piperidine/pyrrolidine/pyridine) and observed time for completion of reaction.

Basicity of catalyst effect on the rate of reaction. More basic catalyst completed reaction fast than other. So, here when reaction is carried out using piperidine as catalyst reaction takes less time for completion, while for pyrrolidine and pyridine take more time for completion.

Table 2: Effects of different catalysts on the reaction productivity

197	0	Piperidine		Pyr	rolidine	Pyridine	
	Code	Yie ld %	Time (min ute)	Yi el d %	el Time d (minut		Time (minu te)
	2a	89	15	82	25	74	30
N.	2b	87	15	82	25	71	30
	2c	89	15	80	25	77	30
	2d	90	15	84	25	75	30
	2e	84	15	81	25	72	30
	2f	85	15	81	25	74	30
	2g	88	15	82	25	72	30
	2h	87	15	82	25	71	30
	2i	86	15	80	25	74	30
	2j	85	15	78	25	73	30
	2k	88	15	80	25	70	30

21	87	15	77	25	74	30
2m	89	15	82	25	75	30
2n	90	15	83	25	71	30
20	91	15	81	25	75	30
2p	87	15	80	25	72	30
2q	85	15	80	25	71	30
2r	80	22	75	30	65	40
2s	81	22	75	35	64	38
2t	81	25	75	35	65	40

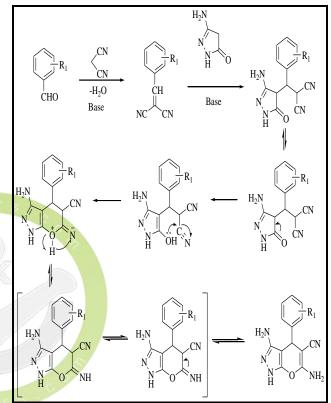
Possible mechanism for the base catalyzed synthesis of substituted pyranopyrazoles has been proposed in Scheme 2. In summary, this paper describes a convenient and efficient process for the synthesis of substituted pyranopyrazoles through the three components coupling of aldehydes, pyrazolone and malononitrile using variety of base as a catalyst.

Reaction profile is very clean and no side products are formed. All the synthesized pyranopyrazoles have been characterized on the basis of elemental and spectral studies.

Biological Evaluation

The miscellaneous biological activity of pyran and its fused derivatives inspired us to screen the newly synthesized compounds. Nowadays many antimicrobial agents have been applied for treatment; still the medical field needs extensive efforts for the development of new antimicrobial agents to overcome the highly resistant species of microbes.

All the synthesized compounds (2a-t) were tested for their antibacterial and antifungal activity (MIC) *in vitro* by broth dilution method with two bacterial strains *S. aurues MTCC-96* and *B. subtillitis MTCC-441* and two fungal strains *A. niger MTCC-282* and *C. albicans MTCC-227* taking Ampicillin, Chloramphenicol, Ciprofloxacin, Norfloxacin and Griseofulvin as standard drugs. To ensure that the solvent had no effect on the bacterial growth, a control was performed with the test medium supplemented with DMF at the same dilutions as used in the experiments and it was observed that DMF had no effect on the microorganisms in the concentrations studied. The results are depicted in (Table 3).



Scheme 2: Plausible mechanism for the formation of substituted pyranopyrazoles using base as a catalyst

CONCLUSION

In conclusion, we have developed a highly efficient heteropolyacid catalyzed, one pot, three component protocol for the synthesis of pyranopyrazoles via condensation of 3-amino-1H-pyrazol-5(4H)-one, aromatic aldehyde and malononitrile in the presence of base catalyst.

The advantages of this method are clean reaction, short reaction time, high yield, easy purification and economic availability of the catalyst.

The objective of the present study was to synthesize and investigate the anti-microbial activity of new pyranopyrazoles derivatives.

	Minimal inhibition concentration ($\mu g m L^{-1}$)							
Code	Gram-positive		Gram-negative		Fungal species			
	<i>S.a.</i>	<i>S. p.</i>	<i>E.c.</i>	P.a.	С. а.	A. n.	<i>A.c.</i>	
2a	200	100	100	100	250	1000	250	
2b	500	500	250	250	250	200	200	
2c	500	500	100	250	500	500	>1000	
2d	500	500	250	500	500	>1000	1000	
2e	250	62.5	250	500	>1000	>1000	>1000	
2f	100	200	62.5	125	500	>1000	>1000	
2g	250	250	250	500	1000	500	>1000	
2h	200	500	62.5	500	1000	500	500	
2i	100	200	500	500	250	>1000	>1000	
2j	500	500	100	250	250	1000	250	
2k	500	62.5	250	250	250	200	200	
21	100	250	100	250	500	500	>1000	
2m	500	250	250	500	500	>1000	1000	
2n	500	500	250	500	>1000	>1000	>1000	
20	500	100	100	125	500	>1000	1000	
2p	200	5 00	250	500	1000	500	>1000	
2q	250	500	62.5	500	1000	500	500	
2r	250	500	500	500	250	>1000	>1000	
2s	500	500	1000	1000	500	1000	1000	
2t	200	100	100	500	500	1000	200	
Ampicillin	250	100	100	100	-	-	-	
Chloramphenicol	50	50	50	50	-	-	-	
Ciprofloxacin	50	50	25	25	-	-	-	
Norfloxacin	10	10	10	10	-	-	-	
Nystatin	-	-	-	-	100	100	100	
Greseofulvin	-	-	-	-	500	100	100	

Table 3: Antibacterial and antifungal activity of synthesized compounds 2a-t

Bold letters indicate that synthesized compounds are comparatively active as standard drugs.

DMF used as control and its antibacterial activity is nil or zero.

S.a.- Staphylococcus aureus MTCC-96

E.c.- Escherichia coli MTCC 442

C. a.- Candida albicans MTCC 227

A.c.- Aspergillus clavatus MTCC 1323

S.p.- Streptococcus pyogenes MTCC 443 P.a.- Pseudomonas aeruginosa MTCC 441 A. n.- Aspergillus Niger MTCC 282 Results have suggested that pyranopyrazoles derivatives emerge as valuable compounds with great potential to be used as antibacterial agents, and as promising candidates for further efficiency evaluation. Some of the compounds were found to be moderate to low active against fungi, while other compounds are inactive.

ACKNOWLEDGEMENT

The authors are grateful to the authorities of Dahod Anaj Mahajan Sarvajani Education Society and Dr. K. J. Mehta(Officiating Principal, Navjivan Science College, Dahod) for his keen interest in the research, and for providing all necessary laboratory and library facilities.

REFERENCES

- D'Souza, D. M., & Mueller, T. J. (2007). Multi-component syntheses of heterocycles by transition-metal catalysis. *Chemical Society Reviews*, 36(7), 1095-1108.
- Sunderhaus, J. D., & Martin, S. F. (2009). Applications of multicomponent reactions to the synthesis of diverse heterocyclic scaffolds. *Chemistry-A European Journal*, 15(6), 1300-1308.
- 3. Ugi, I. (2001). Recent progress in the chemistry of multicomponent reactions. *Pure and Applied chemistry*, 73(1), 187-191.
- 4. Vasuki, G., & Kumaravel, K. (2008). Rapid four-component reactions in water: synthesis of pyranopyrazoles. *Tetrahedron Letters*, 49(39), 5636-5638.
- Liéby-Muller, F., Simon, C., Constantieux, T., & Rodriguez, J. (2006). Current Developments in Michael Addition-Based Multicomponent Domino Reactions Involving 1, 3-Dicarbonyls and Derivatives. *Qsar & Combinatorial Science*, 25(5-6), 432-438.
- 6. Evdokimov, N. М., Kireev, A. S., Yakovenko, A. A., Antipin, M. Y.. Magedov, I. V., & Kornienko, A. (2007). One-step synthesis heterocyclic of privileged medicinal scaffolds by а multicomponent reaction of malononitrile

with aldehydes and thiols. *The Journal of Organic Chemistry*, 72(9), 3443-3453.

- Wang, J. L., Liu, D., Zhang, Z. J., Shan, S., Han, X., Srinivasula, S. M., Huang, Z. (2000). Structure-based discovery of an organic compound that binds Bcl-2 protein and induces apoptosis of tumor cells. *Proceedings of the National Academy of Sciences*, 97(13), 7124-7129.
- Lehmann, F., Holm, M., & Laufer, S. (2008). Three-component combinatorial synthesis of novel dihydropyrano [2, 3-c] pyrazoles. *Journal of Combinatorial Chemistry*, 10(3), 364-367.
- Zaki, M. E., Soliman, H. A., Hiekal, O. A., & Rashad, A. E. (2006). Pyrazolopyranopyrimidines as a class of anti-inflammatory agents. *Zeitschrift Fur Naturforschung C, 61*(1/2), 1.
- 10. Abdelrazek, F. M., Metz, P., Metwally, N. H., & El-Mahrouky, S. F. (2006). Synthesis and Molluscicidal Activity of New Cinnoline and Pyrano [2, 3-c] pyrazole Derivatives. *Archiv der Pharmazie, 339*(8), 456-460.
- 11. Chavan, H. V., Babar, S. B., Hoval, R. U., & Bandgar, B. P. (2011). Rapid one-pot, four component synthesis of pyranopyrazoles using heteropolyacid under solvent-free condition. *Bulletin of the Korean Chemical Society*, *32*(11), 3963-3966.
- Foloppe, N., Fisher, L. M., Howes, R., Potter, A., Robertson, A. G., & Surgenor, A. E. (2006). Identification of chemically diverse Chk1 inhibitors by receptor-based virtual screening. *Bioorganic & Medicinal Chemistry*, 14(14), 4792-4802.
- Sosnovskikh, V. Y., Barabanov, M., Usachev, B., Irgashev, R., & Moshkin, V. (2005). Synthesis and some properties of 6di (tri) fluoromethyl-and 5-di (tri) fluoroacetyl-3-methyl-1-phenylpyrano [2, 3c] pyrazol-4 (1H)-ones. *Russian Chemical Bulletin*, 54(12), 2846-2850.

- 14. Junek, H., & Aigner, H. (1973). Synthesen mit Nitrilen, XXXV. Reaktionen von Tetracyanäthylen mit Heterocyclen. *Chemische Berichte, 106*(3), 914-921.
- 15. Otto, H. (1974). Synthesis of some 4Hpyrano (2.3-c) pyrazoles (author's transl). *Archiv der Pharmazie*, 307(6), 444.
- Shestopalov, A. M., Emeliyanova, Y. M., Shestopalov, A. A., Rodinovskaya, L. A., Niazimbetova, Z. I., & Evans, D. H. (2002). One-Step Synthesis of Substituted 6-Amino-5-cyanospiro-4-(piperidine-4')-2 H, 4 Hdihydropyrazolo [3, 4-b] pyrans. Organic Letters, 4(3), 423-425.
- 17. Kanagaraj, K., & Pitchumani, K. (2010). Solvent-free multicomponent synthesis of

pyranopyrazoles: per-6-amino- β cyclodextrin as a remarkable catalyst and host. *Tetrahedron Letters*, 51(25), 3312-3316.

- Mecadon, H., Rohman, M. R., Rajbangshi, M., & Myrboh, B. (2011). γ-Alumina as a recyclable catalyst for the four-component synthesis of 6-amino-4-alkyl/aryl-3-methyl-2, 4-dihydropyrano [2,3-c] pyrazole-5carbonitriles in aqueous medium. *Tetrahedron Letters*, 52(19), 2523-2525.
- 19. Pavlik, J. W., Ervithayasuporn, V., MacDonald, J. C., & Tantayanon, S. (2009). The photochemistry of some pyranopyrazoles. *ARKIVOC: Online Journal of Organic Chemistry*.

