

International Journal for Pharmaceutical Research Scholars (IJPRS)



ISSN No: 2277 - 7873

REVIEW ARTICLE

A Mini Review on Synthesis and Antimicrobial Activities of Schiff Base Derivatives of Thiazole and their Complexes

Garima Shrivastava*, Manjul Shrivastava

Government M.H. College Jabalpur, M.P., India. Manuscript No: IJPRS/V5/I4/00150, Received On: 09/11/2016, Accepted On: 12/11/2016

ABSTRACT

Schiff bases are the most widely used organic compounds. Schiff bases are synthesized from the condensation of primary amines with carbonyl groups. Schiff bases derived from Thiazole act as good ligands to transition metal ions and they exhibit several coordination modes. These moieties and their derivatives have long been used as precursors for the synthesis of biologically active molecules since they possess wide spectrum of activity. This review summarizes the synthesis and biological activities of thiazole containing Schiff bases and its complexes.

KEYWORDS

Nematicidal, Potentiometrically, Schiff Bases, Significant Activity, Biologically Active

INTRODUCTION

Compounds containing an azomethine group (-CH=N-), known as Schiff bases are formed by the condensation of a primary amine with a carbonyl compound. Schiff bases of aliphatic aldehydes are relatively unstable and are readily polymerizable while those of aromatic aldehydes, having an effective conjugation system, are more stable¹.

Some Schiff bases bearing aryl groups or heterocyclic residues possess excellent biological activities, which has attracted many researchers' attention in recent year². They have been reported to use as analgesic³⁻⁴, antibacterial⁵⁻⁸, antituberculer⁹⁻¹², arthritis¹³, anti-viral¹⁴⁻¹⁵, antiinflammatory¹⁶⁻¹⁹, anti-hypertensive²⁰⁻²¹, and anticancer²²⁻²⁵. They also serve as a back bone for the synthesis of various heterocyclic compounds. Schiff Bases are good chelating agents;

*Address for Correspondence: Garima Shrivastava, Government M.H. College Jabalpur, M.P., India. E-Mail Id: garima19shrivastava@gmail.com Generally bi- or tri- dentate ligands are more capable of forming very stable complexes with transition metals²⁶.

Thiazole and its derivatives as Schiff base ligands with potential sulphur and nitrogen bands are interesting and have gained special attention not only the structural chemistry of their multifunctional coordination modes but also of their importance in medicinal and pharmaceutical field.

Schiff bases represent an important class of compounds because they are utilized as starting materials in the synthesis of industrial products²⁷.

This review concentrates on the synthesis and biological activity of Schiff bases of thiazole and its complexes.

S. V. Rajmane et al have reported the synthesis and characterization of a new Schiff base ligand .The free schiff base ligand were screened for their *in vitro* nematicidal and molluscicidal activities. The results indicated that the Schiff base Ligand show significant activity²⁸.

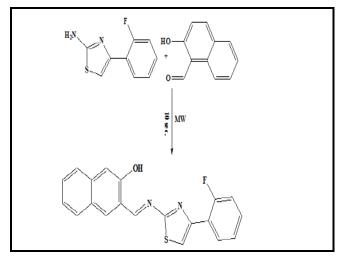


Figure 1

The metal complexes of Schiff base Ligand salicylidene–4–chlorophenyl–2–aminothiazole, have been prepared and characterized by different spectral and physical techniques. The Protonation constants of Schiff base and stability constants of their binary metal complexes have been determined by potentiometrically²⁹.

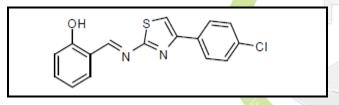


Figure 2

A series of biologically active thiazole derived tridentate Schiff-base Ligands have been synthesized by the condensation of 2-Aminothiazole with substituted salicylaldehyde. Then their Ni(II),Cu (II),Zn(II),complexes have been prepared.



Figure 3

The biological evaluation of the Schiff-bases and their metal chelates have been determined against Escherichia coli, Staphylococcus aureous, Pseudomonas aeruginosa and Klebsiella pneumonae and in comparison, the metal chelates have been shown to possess more antibacterial activity than the free Schiff-bases³⁰.

A. S. Thakar et al have studied the synthesis and antibacterial activity of some Schiff base complexes. The schiff base metal complexes shows moderate antibacterial activity³¹.

The transitional metal complexes of Cu(II), Co(II), Ni(II) and Zn(II) with a new Schiff base, N-(4-phenylthiazol-2-yl)-2-(thiophen-2ylmethylene) hydrazinecarboxamide formed by the condensation of N-(4-phenylthiazol-2-yl) hydrazinecarboxamide with thiophene-2carboxaldehyde was synthesized and characterized by elemental analysis, FT-IR, 1H NMR, mass, UV-visible and ESR spectral techniques. All the new prepared compounds have been tested against antioxidant activity. The results shows that Schiff base ligand (L), Cu(II) and Co(II) complexes have significant antioxidant activity³².

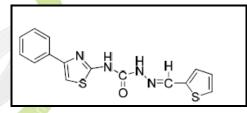


Figure 4

Jafar Attar Gharamaleki et al, have reported the synthesis of schiff base metal complexes of Co(II), Cu(II) in etanol using schiff base derived from bis-[2-amino-4-pheny1-5-thiazolyl] disulfide with 5-nitro-salicylaldehyde. FT-IR, 1H NMR, 13C NMR, UV-Vis, elemental analysis and single crystal X-ray diffraction were used to confirm the structure of the compounds. Spectral data shows that Co(II) complex in which two 5nitro-salicylaldehyde and two DMSO molecules were coordinated to the central metal in an octahedral fashion³³.

Preparation, physical characterization and anticancer activity of Co^{II}, Ni^{II}, Cu^{II}, and Zn^{II} Schiff base complexes was reported by Mokhles M et al³⁴.

J. Senthil Kumaran et al have reported the synthesis of a series of transitional metal

Schiff base complexes. Several physical in particular elemental analyses, molar conductance values, magnetic moments, FT-IR, 1H-NMR, Mass and electronic absorption data were used to investigate the chemical structure of the complexes. The results indicate that Schiff base is found to act as tridentate ligand leading to an octahedral geometry of the complexes.DNA study shows that cobalt and copper complexes are bound to the "Minor groove" and nickel and zinc complexes are bound to the "Major groove". The all prepared compounds were assayed for antibacterial activities against Pseudomonas auroginosa and Proteus vulgaris by welldiffusion method .The results shows that the metal complexes exhibited higher activity than the Ligand³⁵.

Synthesis and pharmacological studies of novel Schiff bases of 3-(5-nitrothiazol-2-ylimino) methyl)-4-methoxyphenol and 3-(5-ethyl-1,3,4thiadiazol- 2-ylimino)methyl)-4-methoxyphenol was reported by Vinusha HM et al³⁶.

Saleh A.Ahmed and coworker have reported here in the synthesis of cobalt (II), nickel(II)and copper(II)complexes of bidentate Schiff bases and also establish Octahedral structures for metal complexes³⁷.

R. Karkil et al have reported the synthesis of a series of novel Schiff base derived by the condensation of 2-amino-4-(o-chloro anilino)-1, with various substituted aromatic 3-thiazole aldehydes in presence of sodium methoxide. These new compound characterized by UV, IR, 1H NMR, mass spectra and elemental analysis. These compounds were screened for in vitro antibacterial and antifungal activity against Staphylococcus aureus, Bacillus subtilis and Gram negative bacteria like Escherichia coli and Klebsiella pneumonia, Candida albicans and Aspergillus niger. The result shows that compound 3e show significant activity³⁸.

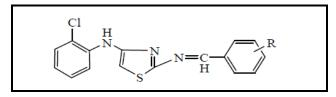


Figure 5

The complexes of CoII, NiII, CuII and Zn II with Schiff bases N-bis-(salicylidene)-2-4-diamino-5chlorothiazole and N-bis-(5- methylsalicylidene)-2-4 diamino-5-chloro-thiazole was synthesized and characterized by elemental analysis, UVvisible and infrared spectra, magnetic susceptibility and conductivity measurement. Biological screening of the complexes reveals that the Metal complexes show antibacterial, antifungal and pesticidal activities higher than free ligand³⁹.

Co (II) and Zn (II) Metal Complexes of the Schiff base derived from the reaction of Benzoinoxime primary ligand with heterocyclic compounds such as 2-aminothiazole and 8hydroxyquinoline. .the schiff base Ligand and their complexes were characterized by IR. UV-Vis, and XRD data. The results obtained indicate that the complex shows a distorted octahedral geometry to mononuclear Co (II) complexes of mixed ligands, while square planner geometry to mononuclear Co (II) complexes of oximes. Zn (II) complexes of mixed ligands shows a distorted octahedral geometry, while square planner geometry to mononuclear Zn (II) complexes of oximes. The Schiff base and most of the metal complexes display antimicrobial activity⁴⁰.

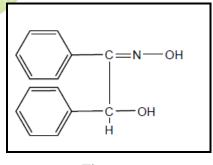


Figure 6

A.P.mishra et al have reported the synthesis of new Co(II), Ni(II) and Cu(II) complexes formed by the reaction of 2-acetonaphthone with 2-Amino-4-chlorophenol, 2-amino-4methylbenzothiazole and 2-aminothiazole .The free Schiff base and their complexes have been screened for antimicrobial activities and the results shows that the complexes are more potent than their Schiff base ligands⁴¹.

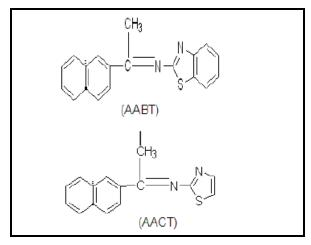


Figure 7

Rajendra Jain have reported the microwave synthesis of Cr(III), Co(II), Ni(II) and Cu(II) complexes of bidentate Schiff bases ligands derived from N- (4-chlorobenzylidene)-5-methyl-1,3-thiazol-2-amine and N-[4-(dimethylamino)benzylidene]-6-nitro-1,3benzothiazol-2-amine .the all prepared compounds assayed tof antibactiril (Grampositive bacteria; Staphylococcus aureus and Gram-negative bacteria; Escherichia coli) and antifungal (Aspergillus niger and Candida albicans)activities by disc diffusion method .the results shows that biological screening of the complexes reveals that the Schiff base metal complexes significant show against all microorganism⁴².

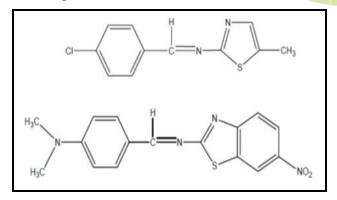


Figure 8

A. P. Mishra et al have reported the synthesis, characterization and biological studies of Cr (III), Co(II), Ni(II) and Cu(II) derived from 5-bromosalicylaldehyde with 2-amino-5-nitrothiazole and 4-dimethylaminobenzaldehyde with 2-amino-3-hydroxypyridine⁴³.

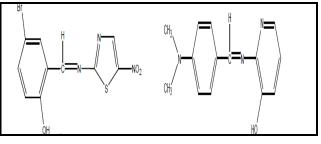


Figure 9

Zeki A. et al have studied the synthesis and antibacterial activity of mefenamic acid with hydrazine hydrate⁴⁴.

Saalman M. have reported the synthesis of schiff base ligands containing a trifunfunctional SNO-donor systems and their Co, Ni, Cu and Zn complexes⁴⁵.

Schiff base ligands (containing –S-S linkage) and their complexes of Co(ll), Cu(ll) have been reported and characterized by various spectroscopic methods such are FT-IR, H NMR, 13C NMR, UV-Vis, elemental analysis and single crystal X-ray diffraction⁴⁶.

Niranjan La et al, have reported the synthesis of metal complexes of Mn (II), Co (II), Ni (II) and Zn (II) from Schiff base Ligand derived from 4dimethyl amino benzylidene with 2 - Amino - 4 - p- ethoxy phenyl thiazole. These compounds were screened for in vitro antibacterial and antifungal activity against E.Coli, B.subtilis, S.typhi, S.aureus and A.niger. All the compounds were reported to exhibit moderate to good antibacterial and antifungal activity⁴⁷.

Zahid H. et al, have reported the synthesis of tridentate Schiff bases and their complexes .the author observed that the complexes synthesized by them show good antimicrobial activity than free Ligand⁴⁸.

R. P. Saini et al have reported the synthesis of complexes of a tetradentate Schiff base from the condensation of malonyl hydrazide with dehydroacetic acid. These complexes have been characterized by elemental analysis and spectral analysis, UV–Visible, ¹H and¹³C NMR, IR spectroscopy and mass spectrometry. The antibacterial properties of the compounds were investigated against gram-positive and gram-negative bacteria⁴⁹.

Mokhles M et al, have studied the synthesis and anticancer activity of some Schiff base complexes. The results shows that Zn complexes are potent than other⁵⁰.

M. A. Neelakantan and coworkers have studied the synthesis and antimicrobial activity of some Schiff base complexes. The Schiff bases and their complexes showed greater activity⁵¹.

CONCLUSION

Thiazoles are a unique moiety that is responsible for various biological activities. This article highlighted research work of many researchers reported literature for different in pharmacological activities on synthesized Schiff base of thiazole and their metal complexes. More investigations must be carried out to evaluate more activities of Schiff base of thiazole for many diseases whose treatment are difficult in the medical sciences. This has been noticed so far, that modifications on thiazole moiety results in the formation of compounds with valuable biological activities. It will be interesting to observe that these modifications can be utilized as potent therapeutic agents in future. Thus many more modifications on thiazole moiety can be possible and needs to be continued for the use of mankind. In this review, the biological activities of thiazole Schiff base and their complexes are summarized from 2000-2016.

REFERENCES

- 1. Arulmurugan, S., Kavitha, P. H., & Venkatraman, R. P. (2010). Biological activities of Schiff base and its complexes: a review. *Rasayan Journal of Chemistry*, *3*(3), 385-410.
- 2. Thawra Ahmad, Farouk Kandil, Chahid Moustapha. (2015). Preparation and Characterization of Some New Azo Dyes, Azomethine Dyes and Heterocyclic -Schiff Bases Derivatives. *AASCIT Journal of Chemistry*, 2(2), 24-31.
- 3. Chinnasamy, R. P., Sundararajan, R., & Govindaraj, S. (2010). Synthesis,

characterization, and analgesic activity of novel schiff base of isatin derivatives. *Journal of Advanced Pharmaceutical Technology & Research*, 1(3), 342.

- 4. Ramachandran, S., & Maheswari, V. U. (2011). Synthesis, Analgesic and Ulcerogenic evaluation of some novel Schiff and mannich bases of isatin derivatives. *International Journal of Pharma and Bio sciences*, *2*, 251-260.
- Kumar, G., Kumar, D., Singh, C. P., Kumar, A., & Rana, V. B. (2010). Synthesis, physical characterization and antimicrobial activity of trivalent metal Schiff base complexes. *Journal of the Serbian Chemical Society*, 75(5), 629-637.
- Gülcan, M., Sönmez, M., & Berber, İ. (2012). Synthesis, characterization, and antimicrobial activity of a new pyrimidine Schiff base and its Cu (II), Ni (II), Co (II), Pt (II), and Pd (II) complexes. *Turkish Journal of Chemistry*, 36(1), 189-200.
- AnilKumar, M. R., Shanmukhappa, S., Rangaswamy, B. E., Revanasiddappa M. (2015). Synthesis, Characterization, Antimicrobial Activity, Antifungal Activity and DNA Cleavage Studies of Transition Metal Complexes with Schiff Base Ligand, *International Journal of Innovative Research in Science, Engineering and Technology*, 4(2), 60-66.
- Gwaram, N. S., Ali, H. M., Khaledi, H., Abdulla, M. A., Hadi, A. H. A., Lin, T. K., & Ooi, C. L. (2012). Antibacterial evaluation of some Schiff bases derived from 2acetylpyridine and their metal complexes. *Molecules*, 17(5), 5952-5971.
- 9. Pahlavani, E., Kargar, H., & Rad, N. S. (2015). A Study on Antitubercular and Antimicrobial Activity of Isoniazid Derivative. *Zahedan Journal of Research in Medical Sciences*, *17*(7), 7-10.
- Tajudeen, S. S., & Kannappan, G. (2016). Schiff Base–Copper (II) Complexes: Synthesis, Spectral Studies and Antitubercular and Antimicrobial Activity.

Indian Journal of Advances in Chemical Science, 4(1), 40-48.

- More, U. A., Joshi, S. D., & Kulkarni, V. H. (2013). Antitubercular activity of pyrrole Schiff bases and computational study of M. tuberculosis InhA. *International Journal of Drug Design and Discovery*, 4(4), 1163-1173.
- Patil, P. B., Awati, S. S., Kumbhoje, S. R., Ghotane, R. B., & Patil, S. S. (2014). Synthesis and antitubercular activity of some novel N-methyl triazolone derivatives. *Pharma Chem*, *6*, 131-136.
- 13. Vineetha, C. M., Shoukath, N., & Rajendraprasad, Y. Synthesis and Biological Evaluation of Cinnamaldehyde Analogues for Anti-Arthritic Activity, *International Journal of advances in Pharmacy, Biology and Chemistry*, 2(2).
- Kajal, A., Bala, S., Kamboj, S., Sharma, N., & Saini, V. (2013). Schiff bases: a versatile pharmacophore. *Journal of Catalysts*, 2013.
- 15. Usharani, M., Akila, E., Ashokan, R., & Rajavel, R. (2013). Pharmacological properties of schiff base metal complexes derived from subsituted pyridine and aromatic amine–a review. *International Journal of Pharmaceutical Science and Health Care*, 3(5), 1.
- Jesmin, M., Islam, M. K., & Ali, S. M. M. (2014). Analgesic and anti-inflammatory activities of some transition metal schiff base complexes. *International Letters of Chemistry, Physics and Astronomy*, 8, 64-72.
- 17. Xavier, A., & Srividhya, N. Synthesis and Study of Schiff base Ligands, *IOSR Journal* of Applied Chemistry, 7(11), 06-15.
- 18. Nirmal, Meenakshi, K., R., Shanmugapandiyan, P., & Prakash, C. R. Synthesis Pharmacological (2010).Evaluation of Novel Schiff Base Analogues of 3-(4-amino)Phenylimino) 5fluoroindolin-2-one. Journal ofYoung Pharmacists, 2(2), 162-168.

- 19. Hariprasath, K., & Rao, U. U. (2015). Antidepressant and Anti-Inflammatory Activities of Cationic Amphiphilic Complexes of Sulphadiazine. *Global Journal* of Medical Research, 14(7).
- Sharma, M. C., Kohli, D. V., Sharma, S., & Sharma, A. D. Synthesis and antihypertensive activity of Schiff bases of 4'-(6-chloro-5-nitro-2-[4-(3-substitutedphenyl-acryloylamino)-phenyl]benzimidazole-1-yl-methyl)-biphenyl-2carboxylic acids.
- Anand, P., Patil, V. M., Sharma, V. K., Khosa, R. L., & Masand, N. (2012). Schiff bases: a review on biological insights. *International Journal of Drug Design and Discovery*, 3, 851-68.
- 22. Creaven, B. S., Duff, B., Egan, D. A., Kavanagh, K., Rosair, G., Thangella, V. R., & Walsh, M. (2010). Anticancer and antifungal activity of copper (II) complexes of quinolin-2 (1H)-one-derived Schiff bases. *Inorganica Chimica Acta*, 363(14), 4048-4058.
- 23. Gwaram, N. S., & Hassandarvish, P. (2014). Synthesis, characterization and anticancer studies of some morpholine derived Schiff bases and their metal complexes. *Journal of Applied Pharmaceutical Science*, 4(10), 075-080.
- 24. Li, X., Bao, Y., Bi, C., & Fan, Y. (2015). Journal of Pharmaceutical and Medicinal Research. Journal of Pharmaceutical and Medicinal Research, 1(1), 17-20.
- 25. Ejidike, I. P., & Ajibade, P. A. (2016). Ruthenium (III) Complexes of Heterocyclic Tridentate (ONN) Schiff Base: Synthesis, Characterization and its Biological Properties as an Antiradical and Antiproliferative Agent. *International Journal of Molecular Sciences*, 17(1), 60.
- 26. Tobriya, S. K. (2014). Biological Applications of Schiff base and its Metal Complexes-A Review. *International Journal of Scientific Research*, *3*(9), 1254-1256.

- Alaghaz, A. N. M., & Bayoumi, H. A. (2013). Synthesis, Spectral Properties and Potentiometric Studies on Some Metal Schiff Base Complexes Derived from 4– chlorophenyl–2–aminothiazole. *International Journal of Electrochemical Science*, 8, 11860-11876.
- Rajmane, S. V., Ubale, V. P., Dama, L. B., Asabe, M. R., & More, P. G. Synthesis, Spectral and biological studies of thiazole Schiff base derived from 4-(2'fluorophenyl)-2-aminothiazole. *International Journal of Pharmaceutical Science Invention*, 7(II),33-36
- Alaghaz, A. N. M., & Bayoumi, H. A. (2013). Synthesis, Spectral Properties and Potentiometric Studies on Some Metal Schiff Base Complexes Derived from 4– chlorophenyl–2–aminothiazole. *International Journal of Electrochemical Science*, 8, 11860-11876.
- 30. Chohan, Z. H., & Kausar, S. (2000). Synthesis, characterization and biological properties of tridentate NNO, NNS and NNN donor thiazole-derived furanyl, thiophenyl and pyrrolyl Schiff bases and their Co (II), Cu (II), Ni (II) and Zn (II) metal chelates. *Metal-Based Drugs*, 7(1), 17.
- 31. Thakar, A. S., Pandya, K. S., Joshi, K. T., & Pancholi. A. M. (2011). Synthesis, characterization and antibacterial activity of novel Schiff bases derived from 4-phenyl-2aminothiazole and their Mn (II), Fe (II), Co (II), Ni (II) and Cu (II)metal complexes. Journal of Chemistry, 8(4), 1556-1565.
- 32. BHM, M., Nagesh, G. Y., Ramesh, M., Priyanka, B., & Heena, B. (2015). Synthesis, characterization and antioxidant activity of Schiff base ligand and its metal complexes containing thiazole moiety. *Der Pharma Chemica*, 7(10), 556-562.
- Gharamaleki, J. A., Akbari, F., Karbalaei, A., Ghiassi, K. B., & Olmstead, M. M. (2016). Synthesis, Characterization and Crystal Structure of a New Schiff Base

Ligand from a Bis (Thiazoline) Template and Hydrolytic Cleavage of the Imine Bond Induced by a Co (II) Cation. *Open Journal of Inorganic Chemistry*, 6(01), 76.

- 34. 34. Mokhles M. Abd-Elzaher a, Ammar A. Labib a , Hanan A. Mousa a , Samia A. Moustafa a , Mamdouh M. Ali b , Ahmed A. El-Rashedy, (2016). *Beni-suef University Journal of Basic and Applied Sciences*, 5, 85–96.
- 35. J. Senthil Kumarana, J. Muthukumaranb, N. Jayachandramanic, S. Mahalakshmic. (2015). Synthesis, characterization, in silico DNA studies and antibacterial evaluation of transition metal complexes of thiazole based pyrazolone Schiff base. *Journal of Chemical and Pharmaceutical Research*, 7(4), 1397-1409.
- 36. Vinusha, H. M., Prasad, S., Chandan, S., & Begum, M. (2015). Imino-4-Methoxyphenol Thiazole Derived Schiff Base Ligands: Synthesis, Spectral Characterization and Antimicrobial Activity. *Chemical Sciences Journal*, 2015.
- 37. Mohamed, S. A. A. A. O., & Humada, A. A. (2009). Synthesis and Characterization of Some Schiff Bases (derived from thiazole) and Their Complexes with Co (II), Ni (II) and Cu (II). *Journal of Kirkuk University–Scientific Studies*, 4(2).
- Karki, R., Rao, G. K., Gupta, A., & Mariappan, G. (2013). Synthesis, Characterization and Antimicrobial Activities of Schiff bases of 2-amino-4-(Ochloroanilino)-1, 3-thiazole. *Journal of Applied Pharmaceutical Science*, 3(7), 93.
- 39. Muthal, B. N., & Raut, B. N. (2015). Synthesis and Characterization of CoII, NiII, CuII and ZnII. Schiff Base Complexes and Their Microbial Activities. *Structure*, *10*(9.09), 8-31.
- 40. Joshi, S. R., & Habib, S. I. (2014). Co (II) and Zn (II) Metal Complexes of Heterocyclic Schiff Bases: A Synthesis, Spectral and Antimicrobial Study. *Oriental Journal of Chemistry*, *30*(3), 1343-1348.

- 41. A.P. Mishra and D.K. Mishra, (2011). Synthesis, Structural Characterization and Antimicrobial Actiities of some of Transitional Metal Complexes Containing Acetonaphthone, *International Journal of Pharma and Bio Sciences*, 2(3), 430-439.
- 42. Jain, R., & Mishra, A. P. (2012). Microwave assisted synthesis, spectroscopic, thermal and antimicrobial studies of some transition metal complexes of Schiff base ligands containing thiazole moiety. *Jordan Journal of Chemistry*, 7(1), 9-21.
- 43. Mishra, A. P., & Jain, R. K. (2010). Microwave synthesis, spectroscopic, thermal and biological significance of some transition metal complexes containing heterocyclic ligands. *Journal of Chemical and Pharmaceutical Research*, 2(6), 51-61.
- 44. Zeki A. Naser Al-Shamkhani, Hanan A. Al-Hazam, Suha K. Al-Mosawi, Zeki A.,(2015). Microwave Assisted Synthesis, Characterization and Antibacterial Study of Some Novel Schiff's Bases, Thaizolidinone and Chalcone Compounds Derived from Mefenamic Acid, *Chemistry and Materials Research*, 7(6), 50-56.
- 45. Saadeh, S. M. (2013). Synthesis, characterization and biological properties of Co (II), Ni (II), Cu (II) and Zn (II) complexes with an SNO functionalized ligand. *Arabian Journal of Chemistry*, 6(2), 191-196.
- 46. Gharamaleki, J. A., Akbari, F., Karbalaei, A., Ghiassi, K. B., & Olmstead, M. M. (2016). Synthesis, Characterization and Crystal Structure of a New Schiff Base

Ligand from a Bis (Thiazoline) Template and Hydrolytic Cleavage of the Imine Bond Induced by a Co (II) Cation. *Open Journal of Inorganic Chemistry*, 6(01), 76.

- 47. Lal, N., & Kumar, R., (2016). Synthesis and Antimicrobial Screening of 3D Transition Metal Complexes With Schiff Base Derived From 4 - Dimethylamino Benzylidene With ITH 2- Amino 4-P-ethoxyPhenylThiazole, *World Journal of Pharmacy and Pharmaceutical Sciences*, 5(7), 1747-1752.
- 48. Chohan, Z. H., & Mushtaq, S. A. B. U. H. I. (2000). Antibacterial cobalt (Ii) and zinc (Ii) complexes of pyrazine-derived Nno and Nnn donor Schiff-bases. *Pakistan Journal of Pharmaceutical Sciences*, *13*(1), 21-27.
- 49. Saini, R. P., Kumar, V., Gupta, A. K., & Gupta, G. K. (2014). Synthesis, characterization, and antibacterial activity of a novel heterocyclic Schiff's base and its metal complexes of first transition series. *Medicinal Chemistry Research*, 23(2), 690-698.
- 50. Abd-Elzaher, M. M., Labib, A. A., Mousa, H. A., Moustafa, S. A., Ali, M. M., & El-Rashedy, A. A. (2016). Synthesis, anticancer activity and molecular docking study of Schiff base complexes containing thiazole moiety. *Beni-Suef University Journal of Basic and Applied Sciences*, 5(1), 85-96.
- Neelakantan, M., Esakkiammal, M., Mariappan, S., Dharmaraja, J., & Jeyakumar, T. (2010). Synthesis, characterization and biocidal activities of some schiff base metal complexes. *Indian Journal of Pharmaceutical Sciences*, 72(2), 216–222.